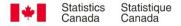
Twenty years of population projections using microsimulation at Statistics Canada

Samuel Vézina and the Demosim team Centre for Demography, Statistics Canada

January 9th, 2024 9th World Congress of the International Microsimulation Association









Plan of the presentation

- 1. Genesis of Demosim
- 2. Overview
- 3. Policy-analysis tool \bigcirc
- 4. Future plans





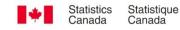






Why and how Demosim was born

- Population estimates and projections are one of Statistics Canada's most important and long-standing statistical products
 - Ever-increasing appetite for actionable projection data with high granularity
 - Increasing population heterogeneity (diversity)
- Demosim was launched to meet key federal departments needs
 - Population projections by visible minority status, immigrant status, religious denominations, and mother tongue

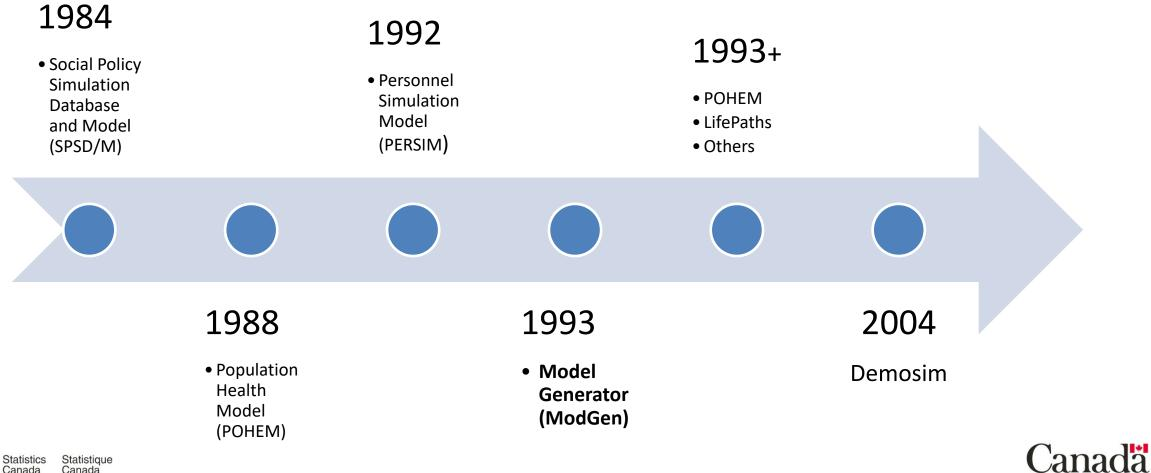


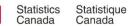






Pre-Demosim Microsimulation Milestones at Statistics Canada









Statistique Canada

Demosim: 20 years of development

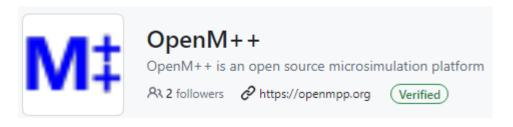








- Generic tool specifically designed to develop dynamic microsimulation models
- Open-source
- Manages the event queue
- Updates the waiting times
- Output user-defined tables



<u>OpenM++: open source microsimulation platform</u> (openmpp.org)









Demosim – An overview

- Population projection model
- Base population
 - Census microdata file
 - over 9 million records
- Case-based
- Continuous-time
- Dynamic
 - Risk of experiencing an event depends on characteristics
 - Characteristics change as time progresses
 - Risks are constantly reassessed





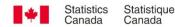


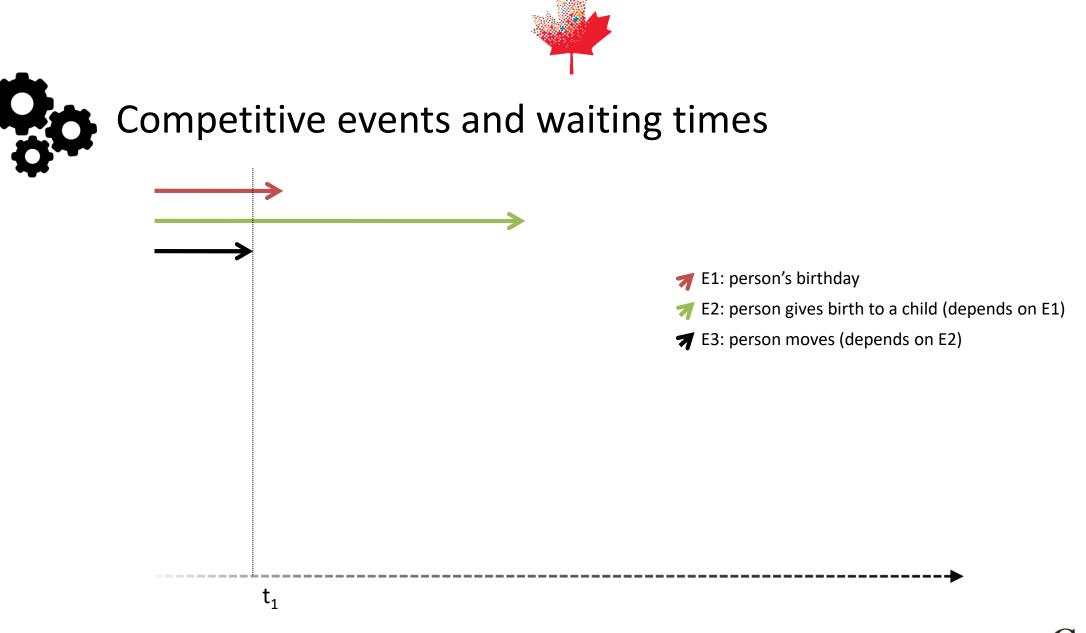


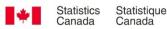
Competitive events and waiting times

E1: person's birthday
E2: person gives birth to a child (depends on E1)
E3: person moves (depends on E2)

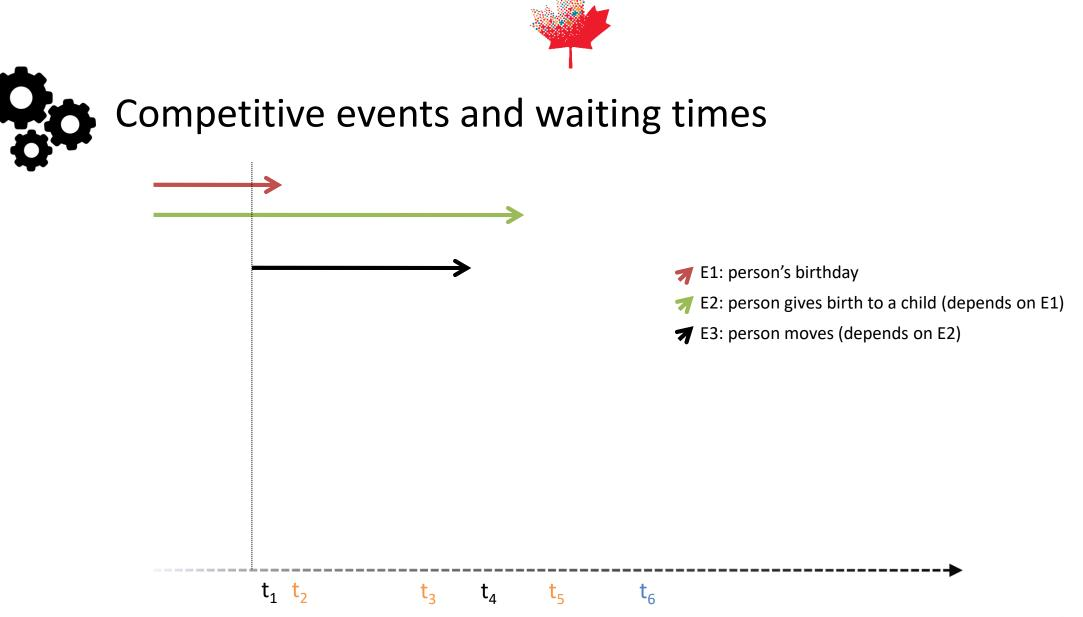






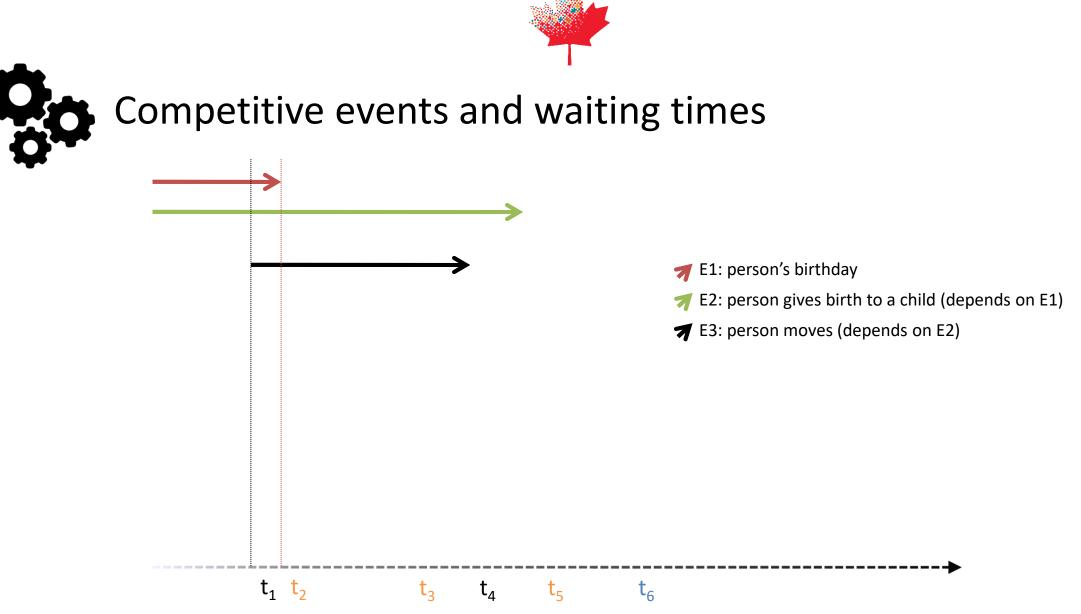








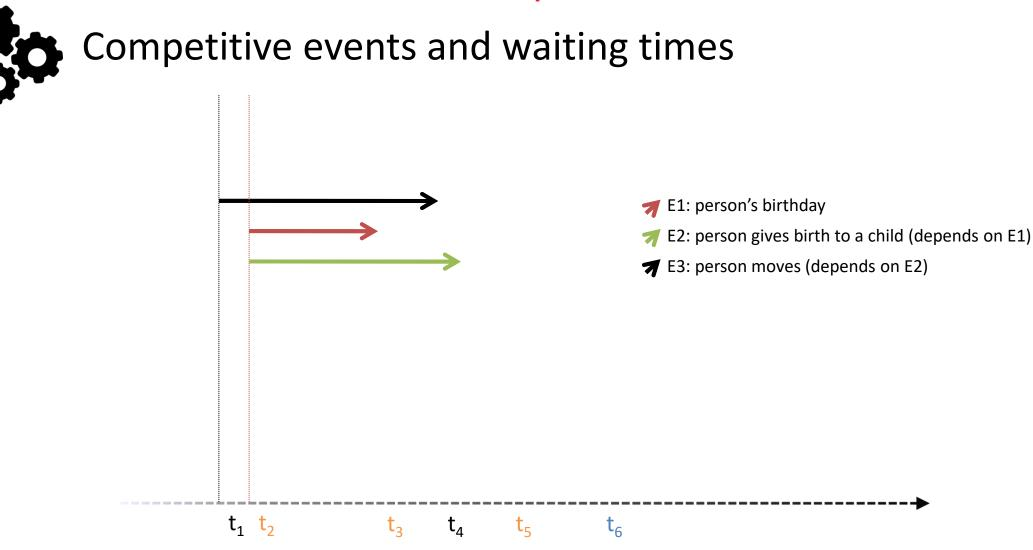


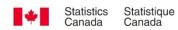






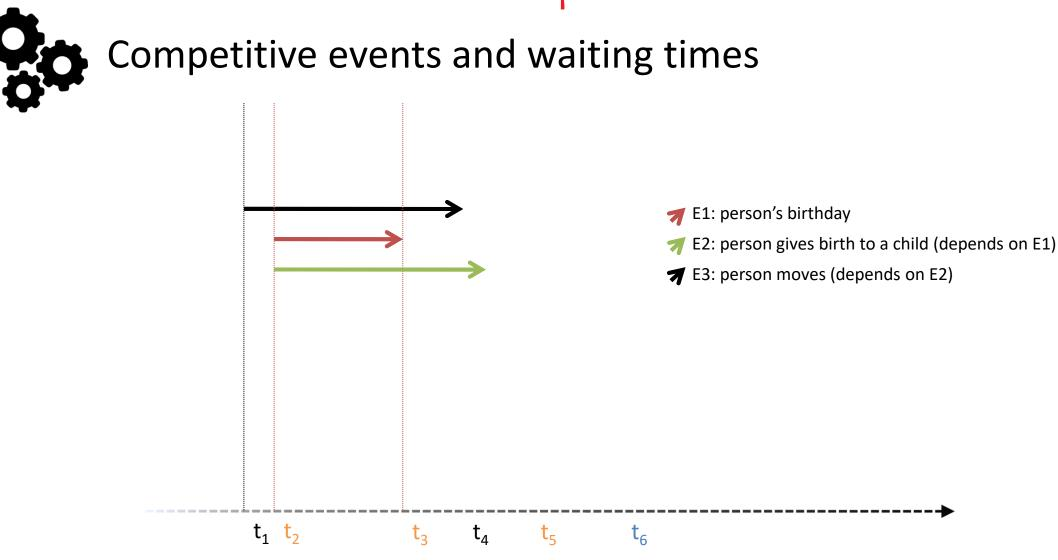


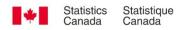






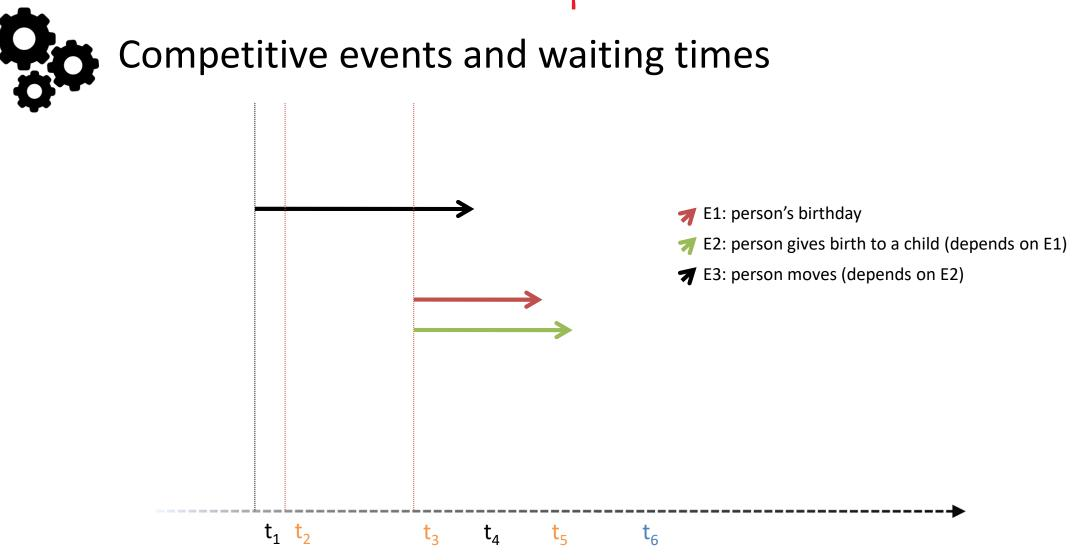
















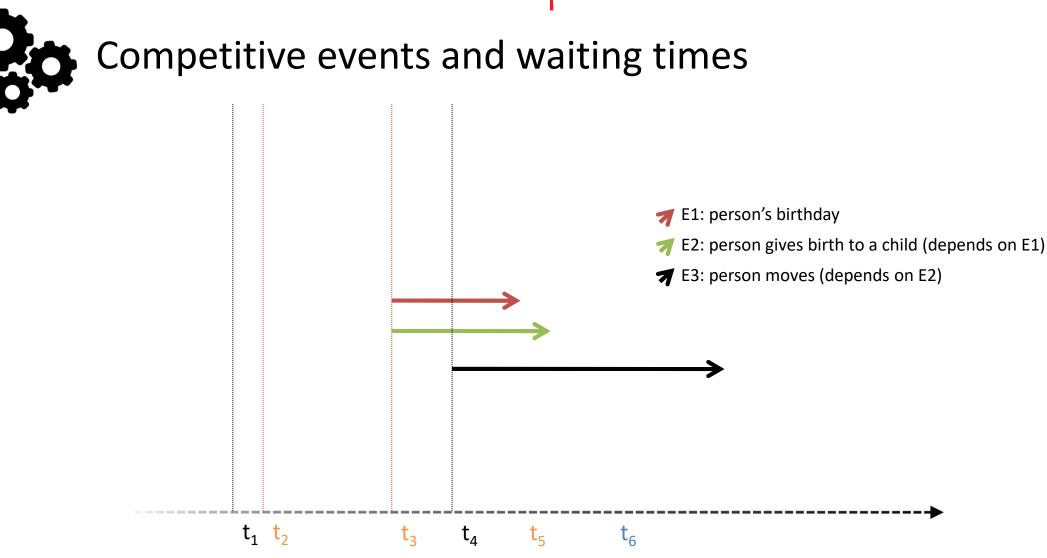












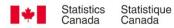




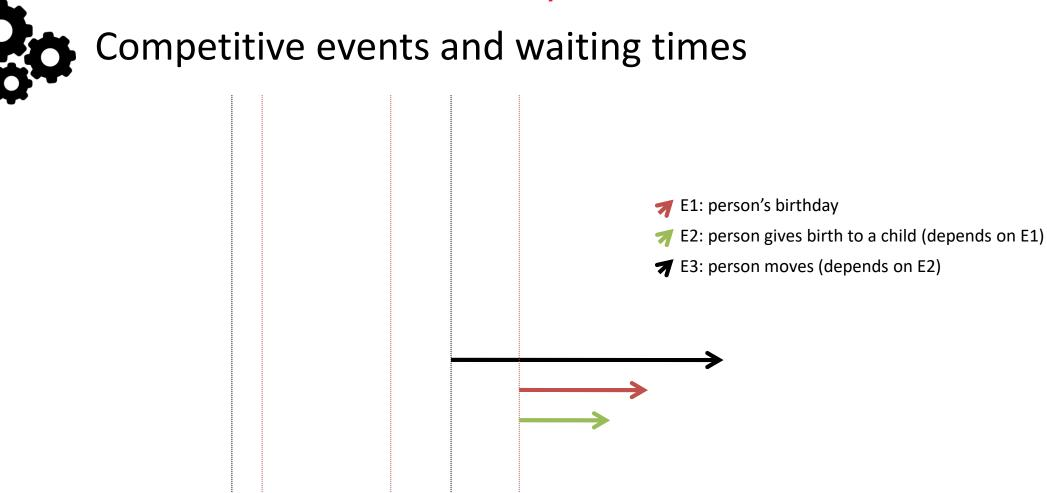












t₃

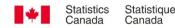
t₄

t₅

 t_6

t₁ t₂

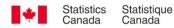








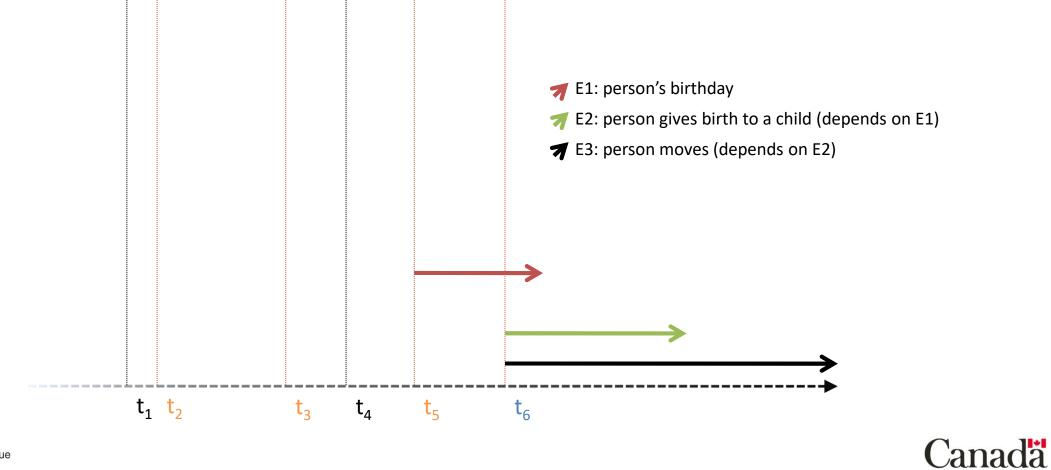


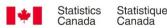






Competitive events and waiting times







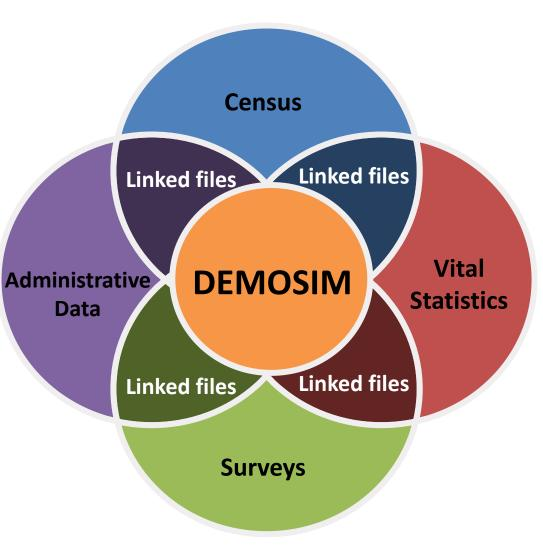


Events and Data Sources

- Fertility
- Mortality
- Immigration
- Emigration
- Internal migration
- Change of education level
- Marital status
- Language mobility
- Religious mobility
- Ethnic mobility

Statistique Canada

- Registration on the Indian Register
- Acquisition of Canadian citizenship
- Families and households
- Labour force participation









Fertility Module

Two-step method

1. Base risks: Fertility rates

Age- Parity- Indigenous identity-specific

2. Relative risks: Adjustment of the probability of giving

birth by many other characteristics

Adjustment based on regression parameters accounting for women's region of residence, marital status, education level, racialized group, generation status, mother tongue, and religious affiliation

All modules are intertwined; most events depend on each other.









Geographic breakdown

- 35 census metropolitan areas (CMA)
 - Ottawa-Gatineau divided into its Ontario and Quebec part
 - Montreal divided between the island of Montreal and the rest of the CMA
- Non-CMA parts of each province
 - Ontario non-CMA and New Brunswick non-CMA divided between French concentration areas and the rest of the region
- On/off Indian reserve, where it applies
- Inuit regions







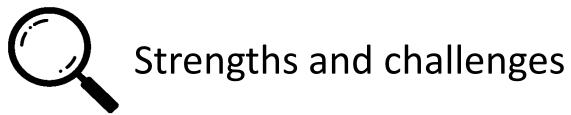
Policy analysis tool

- ✓ Demosim supports decision making and policy elaboration in various Canadian federal departments
- ✓ Policy makers are accustomed to thinking in terms of scenarios to evaluate the outcomes of different policies or to guide policy development
- ✓ Demosim provides the required flexibility to build tailor-made projection scenarios to address many research questions



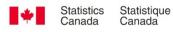






- Demosim has the capacity to mimic changes that occur in society through the passage of time over generations, when subsequent cohorts differ from those that precede them
- Demosim is a powerful tool for developing policies, conducting research and answering complex questions
 - Education and labour force participation of Indigenous peoples
 - Immigration and languages in Canada
 - Ethnocultural diversification, population aging, and immigration









- Requires high-quality data
- Costly
 - Development and maintenance are time consuming
 - Demanding in terms of human and computations resources
- Funding
- Recruitment
- Complex
 - Development must be planned long in advance
 - Lack of transparency









- Rebasing of Demosim based on the 2021 Census data
 - Building the base population
 - Determining the model's content, addition/removal of variables
 - Updating projection parameters
- Possible developments using variables included for the first time in the 2021 Census
 - Sex at birth and gender variables
 - Additional variables on Métis and Inuit self-identification
- Consultations with funding partners





Questions / Comments?



Thank you!

Statistique Canada Samuel Vézina samuel.vezina@statcan.gc.ca

